

Make a flapping bat shadow puppet

Get creative with your friends and create some shadow puppets!



You will need:



1 sheet of paper



A pencil



Kebab/skewer stick (or something similar e.g. thin twig)

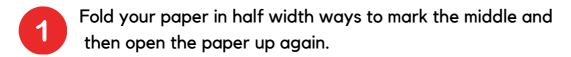


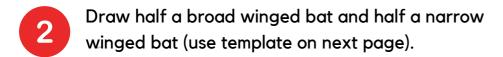
Scissors

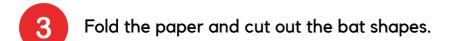


Sellotape

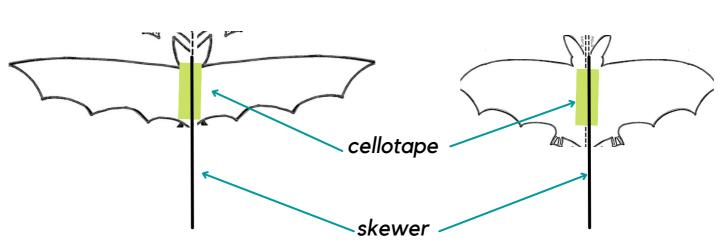
Instructions:





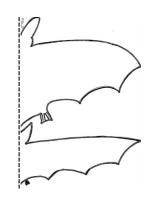












- Hold the skewer stick and gently move it up and down to make your bat's wings flap.
- Make a shadow puppet by shining a light and making its shadow fly along the wall.

Can you see the difference in these two wing shapes? Gently flap your shadow puppets near your face, which one makes the greatest draft? Which do you think is best at hovering?



Here's a template for you to use!

Fold here!

